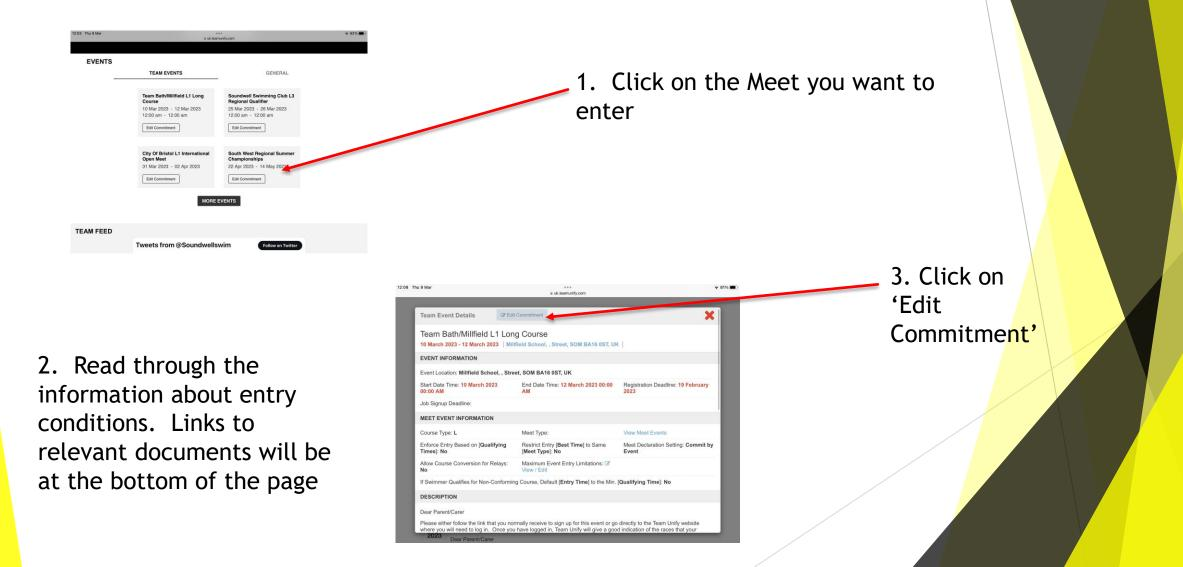
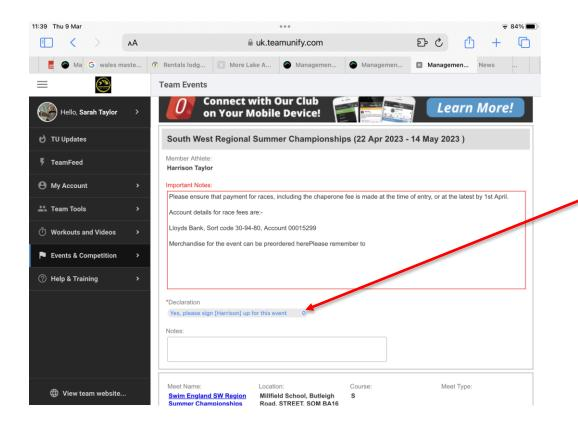
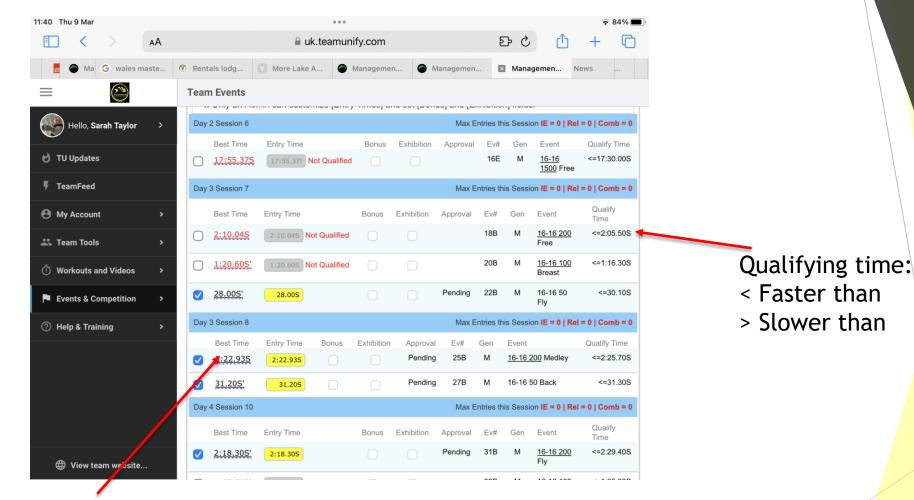
Signing Up for a Swim Meet



Signing Up for a Swim Meet



4. Click on "Yes" to sign up for the event



Swimmer's best official time

5. Select the races you wish to enter by ticking the boxes on the left hand side. Press 'Save' when you have finished.

Things to check:

1. Are the 'best' times for your swimmer the right ones? Check by entering their Swim England number at https://www.swimmingresults.org/individualbest/

- 2. If the times needs updating, please email <u>competition@soundwellswim.org.uk</u> with details of the Meet, race and correct time.
- 3. If your swimmer hasn't swum an event before they may be able to enter with an estimated time (usually Level 3 or 4 Meets). Speak to your child's coach to get an estimated time and email <u>competition@soundswellswim.org.uk</u> with the details.
- 4. You will get an email confirming the races you have entered. Please ensure you make payment into the Competition Account **at that time**. The race costs can be found in the Meet information. Don't forget to add the Chaperone fee usually £2 per racing day.
- 5. If you are not sure of anything, please email <u>competition@soundwellswim.org.uk</u> or speak with your child's coach